KEY STAGE

Ma



iviathematics test
Paper 2
Calculator allowed

1.

Please read this page, but do not open your booklet until your teacher tells you to start. Write your name and the name of your school in the spaces below.

First	name	

Last name

School

Remember

- The test is 1 hour long.
- You may use a calculator for any question in this test.
- You will need: pen, pencil, rubber, ruler, angle measurer or protractor and a scientific or graphic calculator.
- Some formulae you might need are on page 2.
- This test starts with easier questions.
- Try to answer all the questions.
- Write all your answers and working on the test paper do not use any rough paper. Marks may be awarded for working.
- Check your work carefully.
- Ask your teacher if you are not sure what to do.

OCA /0E/147	1
QCA/05/143	54

For marker's

Total marks

use only

Borderline check

-

Sourced from SATs-Papers.co.uk

https://www.SATs-Papers.co.uk

Instructions

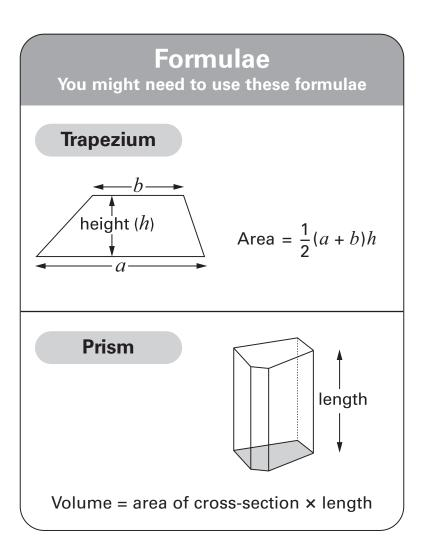
Answers

This means write down your answer or show your working and write down your answer.

Calculators



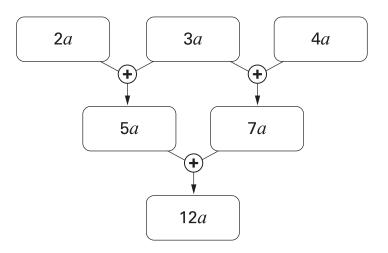
You **may** use a calculator to answer any question in this test.



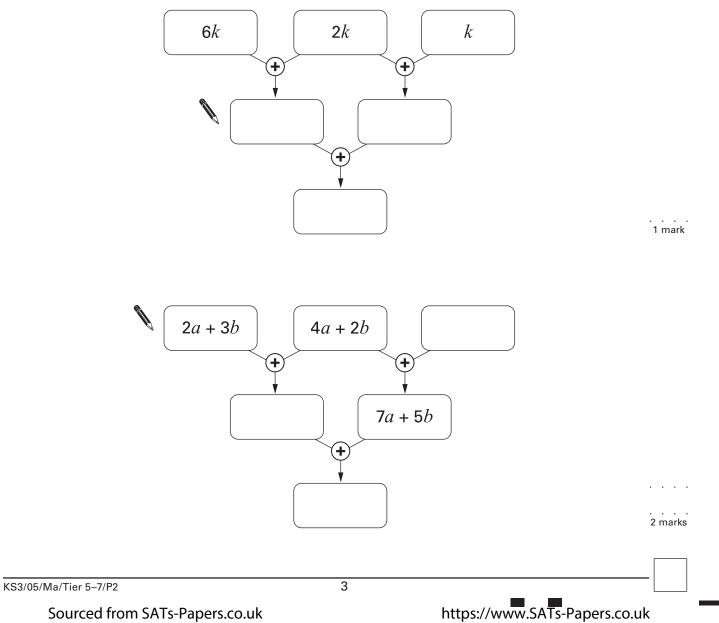
Į.

1. Look at this algebra grid.

Ť



Complete the algebra grids below, simplifying each expression.



Sourced from SATs-Papers.co.uk

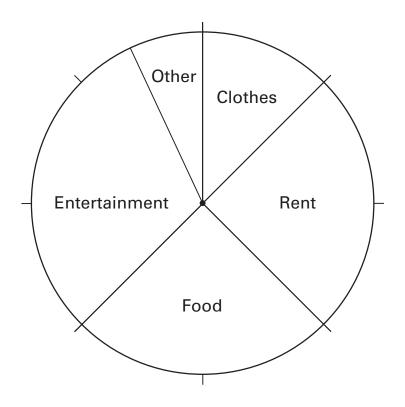
Ē

Ē

2. Look at this information.

In 1976, a man earned £16 each week.

The pie chart shows how he spent his money.



(a) How much did the man spend on **food** each week?

Ø	£	
•		1 mark

ŀ

Sourced from SATs-Papers.co.uk

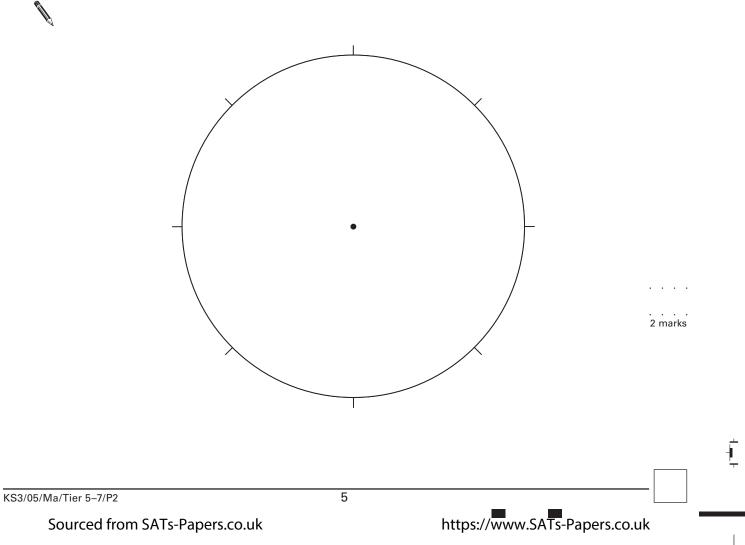
(b) Now look at this information.

In 2002, a man earned £400 each week.

The table shows how he spent his money.

Rent	£200
Food	£100
Entertainment	£50
Other	£50

Complete the pie chart below to show how the man spent his money. Remember to **label** each sector of the pie chart.



Ē

Ē

3. Two shops sell packs of pens.

	Supermarket	
	Pack of 5 pens	
	£6.25	
\square		

Village shop	
Pack of 6 pens £ 7.20	

I want to buy 30 pens.


In which shop are the pens cheaper?

You **must** show your working.

Tick (\checkmark) your answer.

N	Supermarket	Villa	ge shop	marks
KS3/05/Ma/Tier 5	–7/P2	6		
Source	ed from SATs-Papers.co.uk		https://www.SATs-Papers.co.uk	





He is going to take one counter without looking. What is the **probability** that the counter will be **black**?

(b) Aidan puts the counter back in the bag and then puts **more black** counters in the bag.

He is going to take one counter without looking.

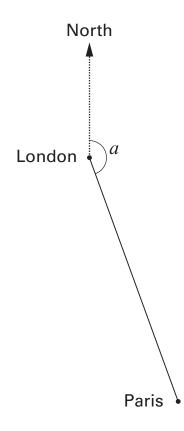
The **probability** that the counter will be black is now $\frac{2}{3}$

How many more black counters did Aidan put in the bag?

7

1 mark

5. The scale drawing shows the positions of London and Paris.



(a) From London to Paris, the angle from north is angle *a*Measure accurately angle *a*



(b) On the scale drawing, 1cm represents 50km.What is the distance, in km, from London to Paris?

8

Sourced from SATs-Papers.co.uk

https://www.SATs-Papers.co.uk

. . . . 1 mark (c) A newspaper printed this information about London and Madrid.

From London to Madrid, the angle from north is **195° clockwise**. Madrid is **1300 km** from London.

Show this information on a scale drawing.

Use the scale 1cm represents 200km.

The position of London is shown for you.

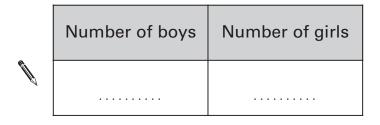
North London

9

2 marks

- 6. Work out the number of boys and girls in each class below.
 - (a) In class 8M, there are **27 pupils**.

There are twice as many boys as girls.



1 mark

ł.

(b) In class 8K, there are **28 pupils**.


There are **two more boys** than girls.

Number of boys	Number of girls

1 mark

(c) In class 8T, there are **9 boys**.

The ratio of boys to girls is **1** : **2**



10

1 mark

7. Here are three lines on a centimetre square grid.

> Draw two more lines on the grid to make a pentagon that has an area of 14 cm²

1 mark

Ē

Use your calculator to work out the answers. 8.

Sourced from SATs-Papers.co.uk

ŀ

Ĺ

Ē

1

9. Each year, there is a tennis competition in Australia and another one in France.

The table shows how much money was paid to the winner of the men's competition in each country in 2002.

Country	Money
Australia	1000 000 Australian dollars (£1 = 2.70 Australian dollars)
France	780 000 Euros (£1 = 1.54 Euros)

Which country paid more money?

You **must** show your working.

Ø

Tick (\checkmark) the country that paid more.

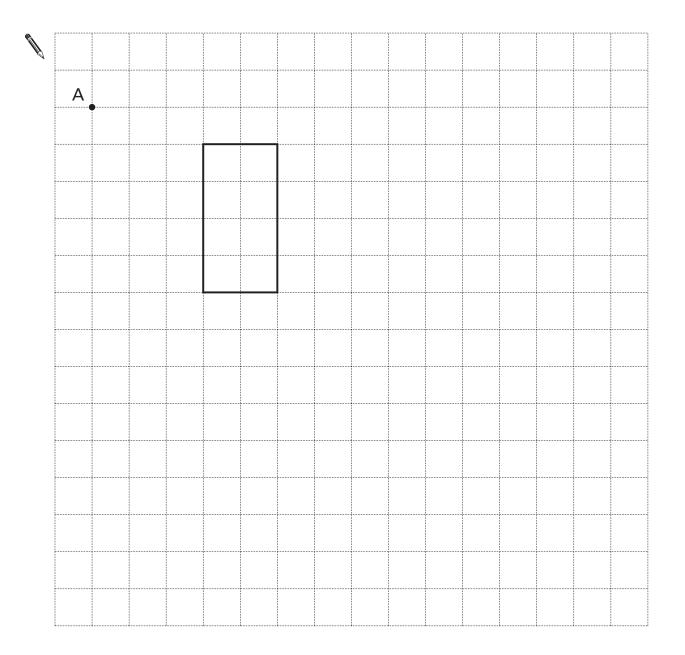
N	Australia	France	 2 ma	 rks
KS3/05/Ma/Tier	5–7/P2	12		
Sourc	ed from SATs-Papers.co.uk		https://www.SATs-Papers.co.uk	

Į,

10. Look at the rectangle drawn on a square grid.

ŀ

Draw an **enlargement** of this rectangle with **scale factor 2** Use **point A** as the **centre** of enlargement.



. . . .

. . . . 2 marks

Ē

Ť

11. About 2000 years ago, a Greek mathematician worked out this formula to find the area of any triangle.

For a triangle with sides *a*, *b* and *c* Area = $\sqrt{s(s-a)(s-b)(s-c)}$ where $s = \frac{a+b+c}{2}$

A triangle has sides, in cm, of 3, 5 and 6

Use a = 3, b = 5 and c = 6 to work out the area of this triangle.

cm ²

. . . . 2 marks

12. Here is some information about all the pupils in class 9A.

	girls	boys
right-handed	13	14
left-handed	1	2

A teacher is going to choose a pupil from 9A at random.

(a) What is the probability that the pupil chosen will be a girl?

1 mark

(b) What is the probability that the pupil chosen will be left-handed?

. 1 mark

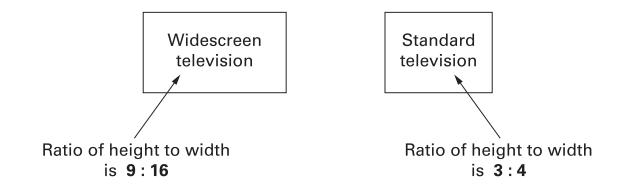
. . . 1 mark

(c) The teacher chooses the pupil at random.She tells the class the pupil is **left-handed**.

What is the probability that this left-handed pupil is a **boy**?

Sourced from SATs-Papers.co.uk

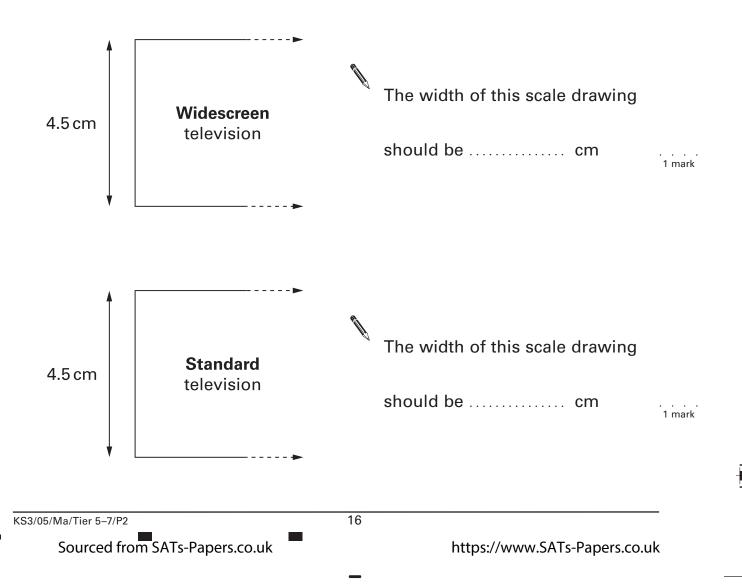
13. The screens of widescreen and standard televisions look different.They have different proportions.



Keri starts to draw scale drawings of the televisions.

For each, the height is 4.5 cm.

What should the width of each scale drawing be?



14. A spinner has the numbers 1 to 4 on it.

The probability of spinning a number 4 is 0.1 The probability of spinning a number 1 is 0.6 The probability of spinning a number 2 is the same as the probability of spinning a number 3

Calculate the probability of spinning a **number 3**

. . . . 2 marks

2 marks

15. I think of a number.

I multiply this number by **8**, then subtract **66** The result is twice the number that I was thinking of.

What is the number I was thinking of?

Sourced from SATs-Papers.co.uk

Ĺ

16. Here is some information about A levels in 2002.

ŀ

	English	Mathematics
Number of students	72 000	54000
Percentage gaining grade A	19%	37%

How many more students gained grade A in mathematics than in English?

. . . .

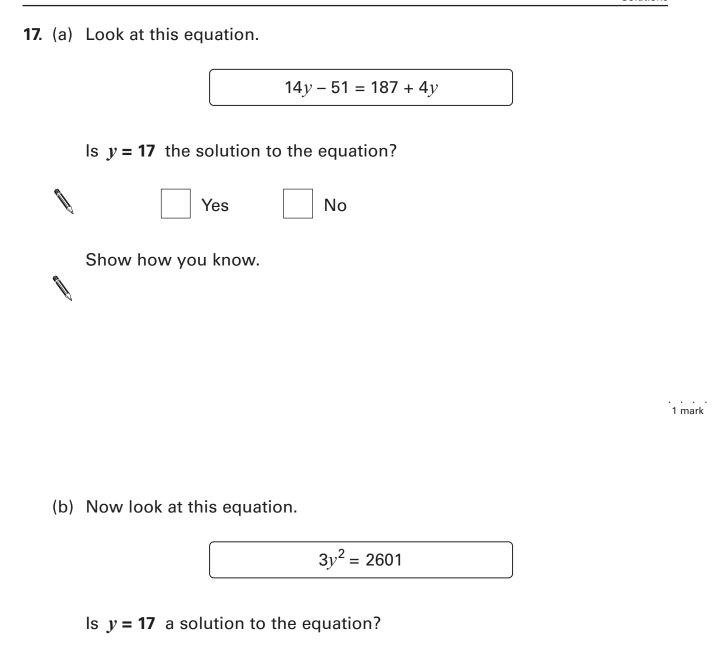
. . . . 2 marks

Ē

Ī

.

Ē





Show how you know.

KS3/05/Ma/Tier 5-7/P2

ŀ

Sourced from SATs-Papers.co.uk

19

https://www.SATs-Papers.co.uk

. . . . 1 mark

. . . . 1 mark

. . . . 1 mark ŧ

18. Write these expressions as simply as possible.

$$9 - 3k + 5k = \dots$$

$$k^2 + 2k + 4k = \dots$$

 $3k \times 2k = \dots$

. . . . 1 mark

Į.



ŀ

19. In one week Jamal watched television for 26 hours.In that week:

He watched television for the **same** length of time on Monday, Tuesday, Wednesday and Thursday.

On each of Friday, Saturday and Sunday, he watched television for **twice as long** as on Monday.

How long did he spend watching television on **Saturday**? Write your answer in hours and minutes.

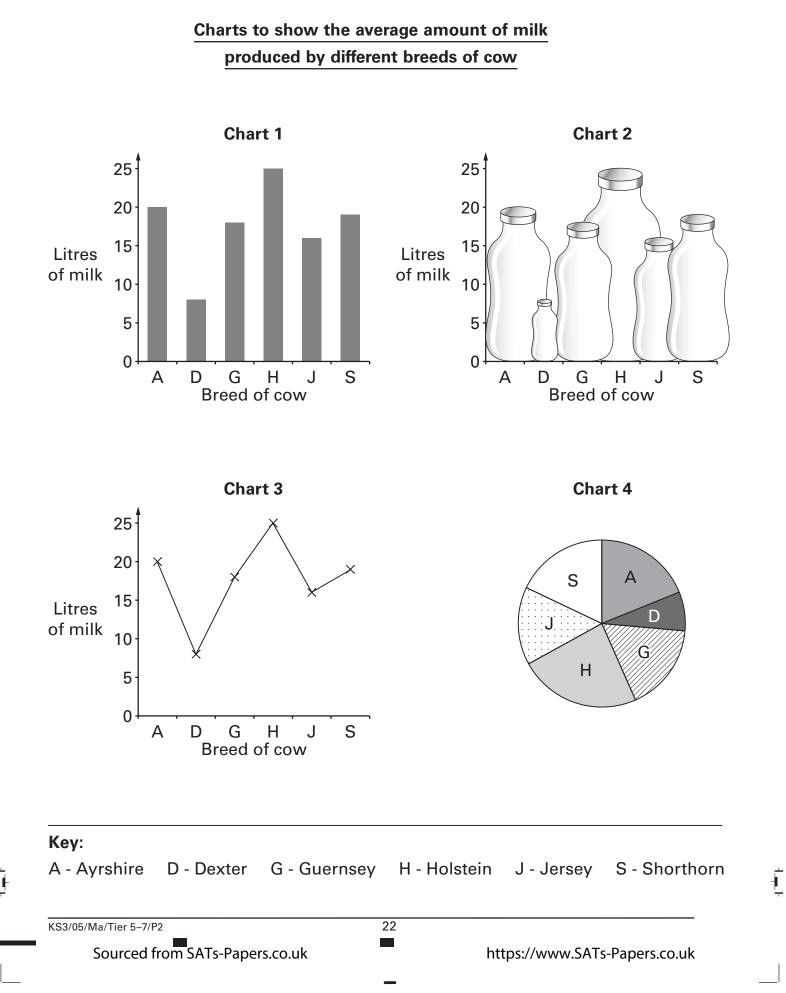
..... hours minutes

2 marks

KS3/05/Ma/Tier 5-7/P2

Į,

20. Here are four charts drawn by a computer.



Only one of these charts is a good way of showing the data.

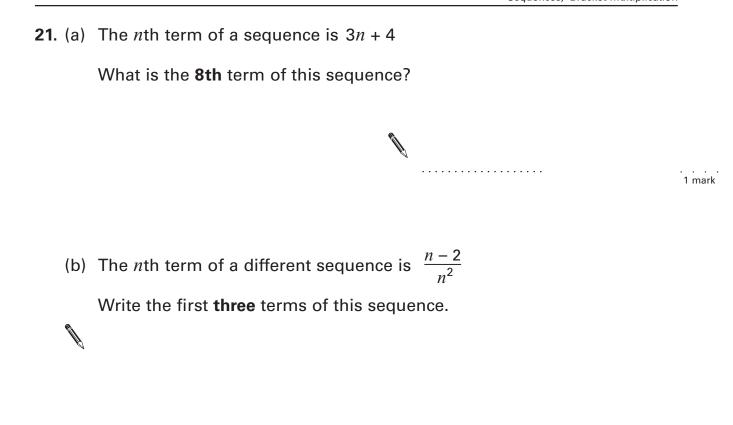
For each of the other three charts, explain why the type of chart is **not** a good way of showing the data.

Chart	
because	
	 1 mark
Chart	
because	
	1 mark
Chart	
because	

. . . . 1 mark

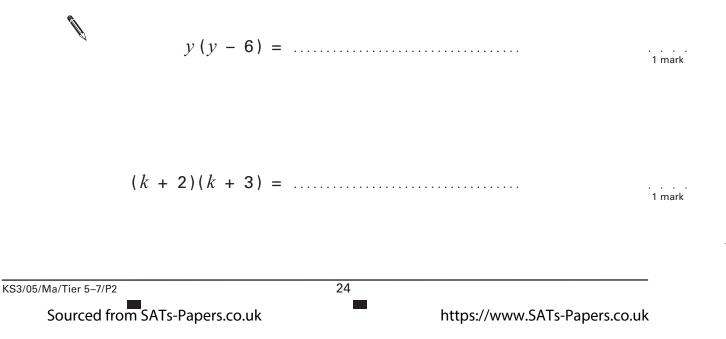
Į.

Sourced from SATs-Papers.co.uk



2 marks

22. Multiply out the brackets in these expressions.



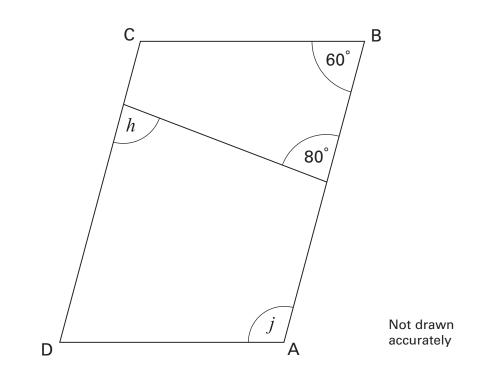
Į,

Ĺ

23. ABCD is a **parallelogram**.

ŀ

ŀ



Work out the sizes of angles h and j

Give reasons for your answers.

S2/05/M	a/Tier 5–7/P2		25	
				 1 mark
	<i>j</i> =°	because		
				1 mark
	$h = \dots$	because		

24. A newspaper printed this information about the world's population.

If the world was a village of 100 people,

6 people would have 59% of the total wealth.

The other 94 people would have the rest.

On average, **how many times** as wealthy as one of the other 94 people would one of these 6 people be?

26

.

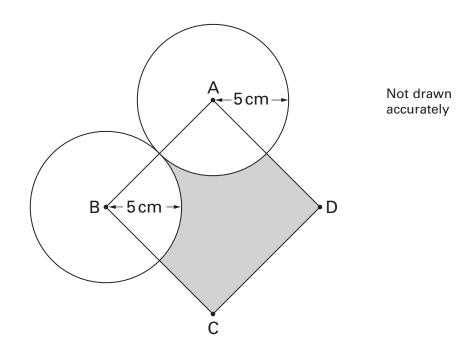
. . . . 2 marks

-

25. The diagram shows two circles and a square, ABCD.

A and B are the centres of the circles.

The radius of each circle is **5 cm**.



Calculate the area of the **shaded part** of the square.

ŀ

KS3/05/Ma/Tier 5-7/P2 27 KS3/05/Ma/Tier 5-7/P2 27 Sourced from SATs-Papers.co.uk https://www.SATs-Papers.co.uk

© Qualifications and Curriculum Authority 2005 QCA, Key Stage 3 Team, 83 Piccadilly, London W1J 8QA

ļ



END OF TEST

https://www.SATs-Papers.co²⁶⁵²⁸³

اللہ اللہ

⊢ −∎ ┯